ST100 Series Flare Gas Flow Meters FLT FLUID COMPONENTS



Flow Meter Solutions for Land Based and Offshore Platform Flares



ST100 Series Flare Gas Flow Meters

- Oil, gas, petrochemical plant flares and feed lines
- LP and HP flare applications
- **Environmental agency and emission trading compliance** with exclusive SR2x™ option
- Lowest total installed cost solution
- Flow range from 0.25 SFPS to 1000 SFPS [0,07 NMPS to 305 NMPS]
- Mixed hydrocarbon gases calibration
- Up to five (5) separate, unique calibrations
- Direct mass flow measuring; no need for temperature and pressure sensors
- Up to 1000:1 turndown
- Patented in-situ calibration verification option
- Analog outputs or digital bus communications
- Global agency approvals for Ex installations
- Exclusive dual-element systems for larger flare lines
- All stainless steel enclosure option for offshore installations
- Auxiliary input channels for interface with gas analyzers

FCI has been a leading provider of flare gas flow meter solutions for more than two decades. FCI flow meters are installed in both landbased and offshore platform flare systems throughout the world. The new ST100 Series flow meters leverage these experiences with extensive features and functions that extend and optimize their application in flare flow measurement.

Whether your flares are single-line or a large flaring system with a complex array of tributary lines and mixed gases, there is an FCI solution. From superior low flow measurement to detect the smallest leaks and up to 1000 SFPS [305 NMPS] to accurately measure major upset conditions at very high flows, FCI ST100 Series flow meters are vour best solution.

The ST100 Series flow meters combine a broad range of easy to install insertion flow elements with industry's most powerful and flexible electronics/transmitter and specialized, precision flare gas calibrations. With wide turn downs, specific calibrations for mixed gas compositions, FCI exclusive SR2x split-range/dual calibration (see page 3), and maximum output flexibility with 4-20 mA analog outputs or bus communications such as HART, Foundation™ fieldbus, or Modbus, ST100 Series delivers a truly state-of-the-art gas flow meter for industrial process, plant and offshore flare applications.

ST100 Series Features



^{*} Some approvals pending at time of publication; contact FCI for most current status

FCI Exclusive Split-range, Dual Calibration — SR2x™ (Environmental Agency and Emissions Trading Compliance)

Many oil & gas operations, refineries and chemical plants have flare applications uniquely challenged with two diverse flow conditions, very low flow under normal conditions and very high flow during an upset/blowdown condition. These industries are then further challenged to comply with environmental agencies and emissions trading regulations for their flares stipulating flow meter accuracy of ±5% of reading throughout the entire measuring range. FCI answers this challenge with our exclusive SR2x splitrange/dual calibration option in the ST100 Series which provides:

- **Split ranges:** Two separate and discrete ranges, one optimized in the low flow range and one optimized in the high flow range
- Double calibration points strategically placed and optimized in the low flow range and high flow range to achieve $\pm 0.75\%$ reading, ±0.5% of full scale to a maximum of ±5% of reading
- Dual 4-20mA analog outputs: One dedicated to the low flow range and the other to high flow range; this ensures maximum resolution of both the low flow and high flow range at the DCS, or, if any of the bus communications are specified, a single, contiguous high accuracy digital value over the entire flow range is sent to the DCS

When your flare application is characterized by this difficult low flow/high flow situation, FCI's ST100 Series will provide a regulatory compliant, exclusive thermal dispersion flow meter solution.

FCI Flare Gas Flow Meter Users (partial list)

ADGAS AERA ENERGY ALLIED PETRO-CHEMICAL LLC AMERADA HESS AMOCO TRINIDATE OIL CO ANADARKO ANKOR ENERGY AOC TEXAS CITY **APACHE** ARKEMA ATLAS PIPELINE **ATOFINA** ATOFINA PETRO-BAYER MATERIAL **BG EXPLORATION BOAP OLEFINS** BOSNA -S OIL BP **PRODUCTION** CARMEL OLEFINS CHEVRON PHILLIPS CHEVRON TEXACO CONOCO PHILLIPS

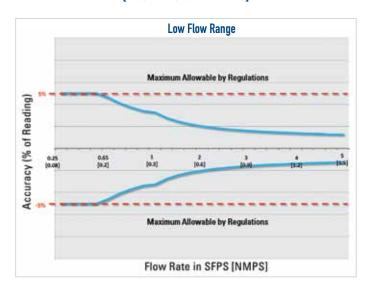
DAOING PETRO HILDALGO PLATFORM DEVON CANADA HITCO CARBON COMPOSITES INC HOLLY REFINING & DYNEGY MARKETING E.I. DUPONT HOUSTON **FASTMAN** HUNTSMAN EL PASO INDIAN OIL CORP PRODUCTION CO INNOVENE USA LLC ELK CITY INVISTA INC EMPRESA PETRO PETROLEUM **EQUILON ENTERPRISES** KINDER MORGAN KLIWAIT NATIONAL **EQUISTAR** CHEMICALS KUWAIT OIL CO ERG ETHYL PETROLEUM ADDITIVES INC **EVALCO** EXCELVER CORP MARKWEST **ENERGY** EXXON MOBIL MIDSTREAM **EXXON MORII** CHEMICAL **HYDROCARBONS** FOREST OIL MFRIT FNFRGY FORTISTAR MILLENIUM METHANE GROUP FRONTIER EL MM PRIMA DORADO REFINING

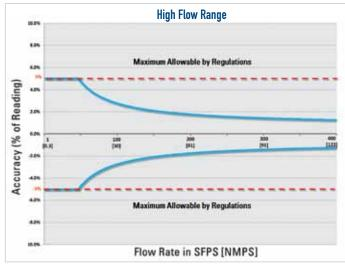
MOTIVA

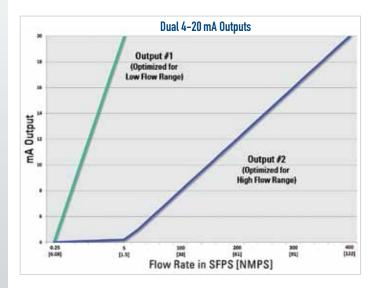
NAM ONGA ONGC

ENTERPRISES SHANGHAI **PETROCHEMICAL** MURPHY **EXPLORATION** SHFLL SHELL CHEMICAL NEO TAUNTON LLC SICHUAN PETROCHEMICAL NORCO / RESOLUTION LLC SINCLAIR REFINERY OIL REFINERIES LTD SINOPEC YANGZI PETROCHEMICAL ONEOK SIPETROL SOLUTIA INC ORICA CHEMICALS SOLVAY ORIGIN ENERGY PAN AMERICAN **ENERGY** SUNCOR PASADENA SYNERGAS HYDROGEN PLANT TALISMAN ENERGY PECTEN TARGA RESOURCES CAMEROON CO TENNESSE GAS **PFMFX PIPELINE** PENN WEST TESORO. PETROLEUM LTD TEXAS EASTMAN **PERTAMINA** TOTAL **PETROBRAS** TOTAL PETRO-PETROFAC **PETRONAS** UNION CARBIDE PETROZUATA UNITED GASCO **POLIMERI** VALERO **PPG INDUSTRIES** REPSOL SABINE PLANT PETROCHEMICAL ZHAIKMUNAI OIL

Examples of Performance in 0.25 SFPS to 400 SFPS [0.08 NMPS to 122 NMPS]

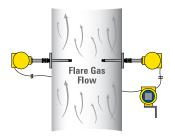






Dual-Element Systems

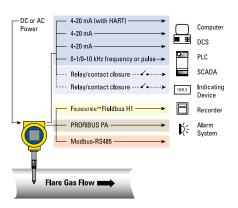
In pipe sizes larger than 16 inches [406 mm] a dual-element averaging system may provide better measurement performance and a more viable solution when it is impractical or impossible to provide the required straight-run or installation of a flow conditioner is difficult. ST100 Series models ST102A, ST112A, STP102A, and STP112A are dual-element averaging systems.



To determine if your flare meter application will benefit from using a dual-element averaging design, submit an FCI application data sheet or use AVAL, FCI's online flow meter sizing tool.

Communicate the Flow


Local readout, multiple 4-20 mA analog outputs, digital bus communications including HART, FOUNDATION™ fieldbus, Modbus and more, are all available with ST100 Series to provide the flare flow data to you and your systems. There is simply no other flare meter with the comprehensive selection of interfaces as ST100 Series. And, should you ever want to change or upgrade, ST100 is field upgradeable to any of the available outputs.



VeriCal[™] In-Situ Calibration Verification

Many flare meter installations, either per plant edict or for compliance with environmental regulations, require regular validation of calibration. Traditionally this has required a cumbersome and costly project to remove the meter from service and return it to a lab, which is particularly frustrating if the meter is found to still be within calibrated specifications. FCl's exclusive VeriCal option eliminates the need for unnecessary de-installation. The VeriCal system provides

a simple-to-use tool to verify the FCI flow meter is still within calibration without extracting the meter from pipe. The VeriCal system consists of a special VeriCal ready flow sensor, a portable VeriCal Kit (which can be used with any number of VeriCal-ready ST100 flow meters) and an additional benchmark calibration document to which field verification samples are compared. For more detailed information on VeriCal, please refer to FCI ST100 Series brochure.



"FCI flow meters have been providing accurate and easy-to-obtain venting data at our offshore facilities."

 M. Skaer, Facilities Engineer ANKOR Energy LLC





Flare gas applications present several unique challenges to plant, process and instrument engineers when selecting a flow meter solution. These can include many or even all of the following:

- Both low and high flow conditions low flow sensitivity is critical to capture leaking relief valves and sensing air leaking into system, and very high flows occur during upset conditions
- Mixed gases flow meter calibration specifically for hydrocarbon composition gases and matched to actual process conditions
- Large pipe sizes as line sizes increase effective and suitable flow metering technologies decrease
- Lack of available straight-run larger line size and limited real estate, particularly on off-shore platforms, are restrictive to providing required straightrun to achieve repeatable flow metering accuracy
- Compliance with local environmental regulations – meet performance and calibration procedures mandated within local regulations such as US EPA's 10 CFR 40; 40 CFR 98; EU Directives 2003/87/EC and 2007/589/EC; US MMR 30 CFR Part 250, Subpart K, Section 250 and others
- Limited access Pipe access and reaccess for installation, maintenance or servicing is difficult; spool-piece flow meters may require prolonged process shut-down and extensive on-site labor costs to install
- Agency approvals for installation in hazardous (Ex) locations – The entire flow metering instrument should carry agency approval credentials for installation in environments with potential hazardous gases; enclosure only ratings are inadequate (and risky)
- Offshore platforms corrosive salt water offshore platform may require use of stainless steel on all exposed instrument materials, including sensors, process connections and enclosures

Key Criteria For Flare Flow Meter Selection

- Meet local environmental agency requirements for accuracy and periodic calibration verification
- Wide turndown for both low flow and high flow conditions
- Certified calibration for mixed hydrocarbon flare gases
- Multiple calibrations for variations in composition
- Direct mass flow measurement
- Easy to install, minimal penetration points
- Non-clogging, non-fouling, no moving parts design for lowest maintenance
- Agency approved for installation in explosive gas classified environments
- Stainless steel wetted parts and optional stainless steel process connections and enclosure housings

Comparison of Flow Meters Applied in Flares

	FCI Thermal Dispersion	Ultrasonic	Optical
Purchase Cost	\$	\$\$\$	\$\$
Installation Costs	\$	\$\$\$\$	\$\$
Single Insertion Tap Installation	~		~
Sensor Alignment Critical		>	
Flow Range ≥328 FPS [100 MPS]	1000 FPS [305 MPS]	394 FPS [120 MPS]	500 FPS [150 MPS]
Turn-down to 1000:1	V	>	>
Direct Mass Flow Measuring	V	NO (Additional expense, process tap points and wire-ups for temperature and pressure sensors)	NO (Additional expense, process tap points and wire-ups for temperature and pressure sensors)
Meets Environmental Agency Specifications for Accuracy	~	~	•
SR2x™ Split-Range, Dual Calibration	V	NO	NO
Temperature Service to 850 °F [454 °C]	~	NO 536 °F [280 °C]	NO 212°F [100°C]
Pressure Service to 1000 psi [70 bar]	~	V	NO 300 psi [20 bar]

If you have previously applied thermal mass flow meters in your flare applications, look no further than ST100 for your next generation solutions. If you have never considered thermal flow meters for your flares, FCl's ST100 Series provides unsurpassed features, functions, performance and calibrations optimized for flare applications that deliver the best possible solution.

General Specifications Summary

Instrument

Measuring Capability

Flow rate, total flow and temperature (optional pressure)

Accuracy

Flow

Standard: ±0.75% reading, ±0.5% full scale

With SR2x: $\pm 0.75\%$ reading, $\pm 0.5\%$ full scale or $\pm 5\%$ of reading –

whichever is better

Temperature: $\pm 2 \,^{\circ}F \, [\pm 1,1 \,^{\circ}C]$

Repeatability
Flow: ±0.5% reading
Temperature: ±1°F [±1°C]

Turndown Ratio
Standard: Up to 1000:1

With SR2x: Low flow range 20:1 up to 40:1; high flow range up to 1000:1

Total effectively up to 4000:1

Flow Element

■ Material of Construction

All-welded 316L stainless steel; Hastelloy-C optional

Operating Pressure

Up to 1000 psig [69 bar(g)] depending on process connection type

Operating Temperature (Process)

From -40 °F to 850 °F [-40 °C to 454 °C]

Pipe Sizes Supported

2 1/2" to 99" [63 mm to 215 mm] For smaller line sizes, see Model ST100L

Process Connection

Retractable packing glands 50 psi, 500 psi, 1000 psi [3,4 bar, 34 bar, 70 bar], ANSI or DIN flange adjustable; or welded fixed, compression fittings

Flow Transmitter/Electronics

Enclosures

Polyester powder coated aluminum; optional all stainless steel; four (4) conduit ports threaded as 1/2 " NPT or M20

■ Dust/Water Protection

IP67, NEMA 4X

Power Supply

24 Vdc or 85 Vac to 265 Vac

Remoteable

Yes, up to 1000' [300 m]

Outputs

Three (3) 4-20 mA with HART + one (1) frequency/pulse Selectable as 0-1 kHz or 0-10 kHz

Three (3) 4-20 mA with HART + one (1) frequency/pulse Selectable as 0-1 kHz or 0-10 kHz + two (2) 2A relays

With SR2x, one 4-20 mA output is dedicated to flow rate for low flow range, and one is dedicated to flow for high flow range

FOUNDATION fieldbus H1

PROFIBUS PA

Modbus RS-485

USB connected serial port and ethernet port always included

Inputs

Two (2) 4-20 mA

Readout/Display and Optical Touch Buttons (Optional)

Digital/graphical backlighted LCD; displays all process measurements continuously; includes four (4) optically activated (through glass) programming buttons

Calibrations

Up to five (5) unique calibrations stored and electronically selectable

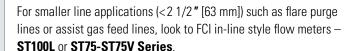
Data Logger

On-board micro-SD (secure digital) memory card; 2 GB capacity supplied, stores approximately 21 M readings

Other Options

- VeriCal[™] In-Situ Calibration Verification System
- Dual-Element Systems
- Pressure Measurement
- Vortab® Flow Conditioners
- Transmitter Sun Shield

For complete details and specifications please see FCI's ST100 Series brochure – visit www.FluidComponents.com to request a copy or download a PDF







Representantes / Distribuidores Exclusivos

Buenos Aires, Argentina Tel.: (54 - 11) 5352-2500 Email: info@dastecsrl.com.ar Web: www.dastecsrl.com.ar Visit FCI online at www.FluidComponents.com | FCI is ISO 9001:2000 and AS9100 Certified

FCI World Headquarters

1755 La Costa Meadows Drive | San Marcos, California 92078 USA | Phone: 760-744-6950 Toll Free (US): 800-854-1993 Fax: 760-736-6250

FCI Europe

Persephonestraat 3-01 | 5047 TT Tilburg, The Netherlands | **Phone:** 31-13-5159989 **Fax:** 31-13-5799036

FCI Measurement and Control Technology (Beijing) Co., LTD | www.fluidcomponents.cn

Room 107, Xianfeng Building II, No.7 Kaituo Road, Shangdi IT Industry Base, Haidian District | Beijing 100085, P. R. China

Phone: 86-10-82782381 Fax: 86-10-58851152

Doc. No. 02MK011535 -